## Rishabh Mining & Transport Co. Pvt. Ltd.

# ANNUAL ACCOUNTS for the year ended on 31st March, 2021



## **AUDITOR**

Begani & Begani

**Chartered Accountants** 

Office:

Tagore Nagar, RAIPUR (CG)-492001

### CHARTERED ACCOUNTANTS

GSTIN: 22AAEFB9798G1Z6, PAN: AAEFB9798G



N.C.BEGANI M.Com., L.L.B., F.C.A

SUDIP BACHHAWAT B.Com. (Hons.), F.C.A

SUMIT BACHHAWAT B.Com. F.C.A.

SANDHYA RAJESH BEGANI B.Com. F.C.A., DISA

**DEEPIKA NATHANI** B.Com. F.C.A.

MAHAVIR S. JAIN B.Com. F.C.A

NIKHILESH BEGANI B.Com, F.C.A., DISA

**AMIT AGRAWAL** B.Com. F.C.A **ANSHUL BEGANI** B.Com. F.C.A

SANKALP SOHANEY B.Com. A.C.A

**H.O.** :  $2^{ND}$  FLOOR, C - 34/1

NEAR DIGAMBAR JAIN MANDIR

TAGORE NAGAR

RAIPUR-492001(C.G.)

Phone : 0771~2227242

0771~4099889(O)

**Telefax** : 0771~4099888

E-Mail : beganis@hotmail.com Cell : 098266~06500

: 098265~93300

## INDEPENDENT AUDITORS' REPORT

To

The Members of RISHAB MINING AND TRANSPORT COMPANY PRIVATE LIMITED

## Report on the audit of the financial statements

## **Opinion**

We have audited the standalone IND AS financial statements of **RISHAB MINNING AND TRANSPORT COMPANY PVT LTD** ("the Company"), which comprise the balance sheet as at 31<sup>st</sup> March 2021, and the statement of Profit and Loss, Statement of changes in Equity and statement of cash flows for the year then ended, and notes to the financial statements, including a summary of significant accounting policies and other explanatory.

In our opinion and to the best of our information and according to the explanations given to us, the aforesaid standalone financial statements give the information required by the Act in the manner so required and give a true and fair view in conformity with the accounting principles generally accepted in India, of the state of affairs of the Company as at March 31st, 2021, and profit/loss, Changes in Equity and its cash flows for the year ended on that date.

### **Basis for Opinion**

We conducted our audit in accordance with the Standards on Auditing (SAs) specified under section 143(10) of the Companies Act, 2013. Our responsibilities under those Standards are further described in the Auditor's Responsibilities for the Audit of the Financial Statements of our report. We are independent of the Company in accordance with the Code of Ethics issued by the Institute of Chartered Accountants of India together with the ethical requirements that are relevant to our audit of the financial statements under the provisions of the Companies Act, 2013 and the Rules thereunder, and we have fulfilled our other ethical responsibilities in accordance with these requirements and the Code of Ethics. We believe that the audit evidence we have obtained is sufficient and appropriate to provide a basis for our opinion.

## CHARTERED ACCOUNTANTS

GSTIN: 22AAEFB9798G1Z6, PAN: AAEFB9798G

## **Key Audit Matters**

Key audit matters are those matters that, in our professional judgment, were of most significance in our audit of the financial statements of the current period. These matters were addressed in the context of our audit of the financial statements as a whole, and in forming our opinion thereon, and we do not provide a separate opinion on these matters.

## Management's Responsibility for the Standalone Financial Statements

The Company's Board of Directors is responsible for the matters stated in section 134(5) of the Companies Act, 2013 ("the Act") with respect to the preparation of these standalone financial statements that give a true and fair view of the financial position, financial performance, (changes in equity) and cash flows of the Company in accordance with the accounting principles generally accepted in India, including the accounting Standards specified under section 133 of the Act. This responsibility also includes maintenance of adequate accounting records in accordance with the provisions of the Act for safeguarding of the assets of the Company and for preventing and detecting frauds and other irregularities; selection and application of appropriate accounting policies; making judgments and estimates that are reasonable and prudent; and design, implementation and maintenance of adequate internal financial controls, that were operating effectively for ensuring the accuracy and completeness of the accounting records, relevant to the preparation and presentation of the financial statement that give a true and fair view and are free from material misstatement, whether due to fraud or error.

In preparing the financial statements, management is responsible for assessing the Company's ability to continue as a going concern, disclosing, as applicable, matters related to going concern and using the going concern basis of accounting unless management either intends to liquidate the Company or to cease operations, or has no realistic alternative but to do so.

The Board of Directors is also responsible for overseeing the Company's financial reporting process.

## Auditor's Responsibilities for the Audit of the IND AS Financial Statements

Our objectives are to obtain reasonable assurance about whether the IND AS financial statements as a whole are free from material misstatement, whether due to fraud or error, and to issue an auditor's report that includes our opinion. Reasonable assurance is a high level of assurance, but is not a guarantee that an audit conducted in accordance with SAs will always detect a material misstatement when it exists. Misstatements can arise from fraud or error and are considered material if, individually or in the aggregate, they could

## RTERED ACCOUNTANTS



GSTIN: 22AAEFB9798G1Z6, PAN: AAEFB9798G

reasonably be expected to influence the economic decisions of users taken on the basis of these financial statements.

Paragraph 40(b) of this SA explains that the shaded material below can be located in an Appendix to the auditor's report. Paragraph 40(c) explains that when law, regulation or applicable auditing standards expressly permit, reference can be made to a website of an appropriate authority that contains the description of the auditor's responsibilities, rather than including this material in the auditor's report, provided that the description on the website addresses, and is not inconsistent with, the description of the auditor's responsibilities below.

As part of an audit in accordance with SAs, we exercise professional judgment and maintain professional skepticism throughout the audit. We also:

- Identify and assess the risks of material misstatement of the financial statements, whether due to fraud or error, design and perform audit procedures responsive to those risks, and obtain audit evidence that is sufficient and appropriate to provide a basis for our opinion. The risk of not detecting a material misstatement resulting from fraud is higher than for one resulting from error, as fraud may involve collusion, forgery, intentional omissions, misrepresentations, or the override of internal control.
- Obtain an understanding of internal control relevant to the audit in order to design audit procedures that are appropriate in the circumstances. Under section 143(3)(i) of the Companies Act, 2013, we are also responsible for expressing our opinion on whether the company has adequate internal financial controls system in place and the operating effectiveness of such controls.
- Evaluate the appropriateness of accounting policies used and the reasonableness of accounting estimates and related disclosures made by the management.
- Conclude on the appropriateness of management's use of the going concern basis of accounting and, based on the audit evidence obtained, whether a material uncertainty exists related to events or conditions that may cast significant doubt on the Company's ability to continue as a going concern. If we conclude that a material uncertainty exists, we are required to draw attention in our auditor's report to the related disclosures in the financial statements or, if such disclosures are inadequate, to modify our opinion. Our conclusions are based on the audit evidence obtained up to the date of our auditor's report. However, future events or conditions may cause the Company to cease to continue as a going concern.

## **CHARTERED ACCOUNTANTS**

GSTIN: 22AAEFB9798G1Z6, PAN: AAEFB9798G



• Evaluate the overall presentation, structure and content of the financial statements, including the disclosures, and whether the financial statements represent the underlying transactions and events in a manner that achieves fair presentation.

We communicate with those charged with governance regarding, among other matters, the planned scope and timing of the audit and significant audit findings, including any significant deficiencies in internal control that we identify during our audit.

We also provide those charged with governance with a statement that we have complied with relevant ethical requirements regarding independence, and to communicate with them all relationships and other matters that may reasonably be thought to bear on our independence, and where applicable, related safeguards.

From the matters communicated with those charged with governance, we determine those matters that were of most significance in the audit of the IND AS financial statements of the current period and are therefore the key audit matters. We describe these matters in our auditor's report unless law or regulation precludes public disclosure about the matter or when, in extremely rare circumstances, we determine that a matter should not be communicated in our report because the adverse consequences of doing so would reasonably be expected to outweigh the public interest benefits of such communication.

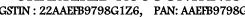
## Report on Other Legal and Regulatory Requirements

As required by the Companies (Auditor's Report) Order, 2016 ("the Order"), issued by the Central Government of India in terms of sub-section (11) of section 143 of the Companies Act, 2013, we give in the Annexure a statement on the matters specified in paragraphs 3 and 4 of the Order, to the extent applicable.

### As required by Section 143(3) of the Act, we report that:

- (a) We have sought and obtained all the information and explanations which to the best of our knowledge and belief were necessary for the purposes of our Audit.
- (b) In our opinion, proper books of account as required by law have been kept by the Company so far as it appears from our examination of those books.
- (c) The Balance Sheet, the Statement of Profit and Loss, and the Cash Flow Statement and the Statement of Change in Equity dealt with by this Report are in agreement with the books of account.
- (d) In our opinion, the aforesaid standalone IND AS financial statements comply with the Accounting Standards specified under Section 133 of the Act, read with Rule 7 of the Companies (Accounts) Rules with the Companies (Indian Accounting Standards) Rules, 2015 and Companies (Indian Accounting Standards) Rules, 2016, as amended from time to time, and other accounting principles generally accepted in India.

## CHARTERED ACCOUNTANTS





- (e) On the basis of the written representations received from the directors as on 31<sup>st</sup> March, 2021 taken on record by the Board of Directors, none of the directors is disqualified as on 31<sup>st</sup> March, 2021 from being appointed as a director in terms of Section 164 (2) of the Act.
- (f) Since the Company's turnover as per last audited financial statements is less than Rs.50 Crores and its borrowings from banks and financial institutions at any time during the year is less than Rs.25 Crores, the Company is exempted from getting an audit opinion with respect to the adequacy of the internal financial controls over financial reporting of the company and the operating effectiveness of such controls vide notification dated June 13, 2017; and
- (g) With respect to the other matters to be included in the Auditor's Report in accordance with Rule 11 of the Companies (Audit and Auditors) Rules, 2014, in our opinion and to the best of our information and according to the explanations given to us:
- 1. The Company does not have any pending litigations which would impact its financial position.
- 2. The Company did not have any long-term contracts including derivatives contracts for which there were any material foreseeable losses.
- 3. There were no amounts which are required to be transferred by the Company to the Investor Education and Protection Fund.

For, BEGANI & BEGANI CHARTERED ACCOUNTANTS

(FRN: 010779 C)

(ANSHUL BEGANI)

PARTNER DATE : 17.05.2021

M.NO. 421159 PLACE : RAIPUR (C.G.)

UDIN: 21421159AAAAAS3755

## CHARTERED ACCOUNTANTS



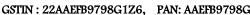
GSTIN: 22AAEFB9798G1Z6, PAN: AAEFB9798G

## Annexure "A" to the Independent Auditor's Report\*

(Referred to in paragraph 1 under 'Report on other legal and regulatory requirements' section of our report to the members of RISHAB MINNING AND TRANSPORT COMPANY PVT LTD of even date)

1.	In respect of the Company's fixed assets:
	(a) The Company has maintained proper records showing full particulars, including quantitative details and situation of fixed assets.
	(b) As explained & Informed to us, the Company has a program of verification to cover all the items of fixed assets in a phased manner over a period of three years, which, in our opinion, is reasonable having regard to the size of the Company and the nature of its assets. Pursuant to the program, certain fixed assets were physically verified by the management during the year. According to the information and explanations given to us, no material discrepancies were noticed on such verification
Į	(c) As explained & Informed to us, the title deeds of immoveable properties are held in the name of the company.
2.	The Company does not possess any inventory; hence the said clause is not applicable to the company for the year.
3.	<ul> <li>According to information and explanation given to us, the company has granted unsecured to One company covered in the register required under section 189 of the Companies Act, 2013.</li> <li>a) In our opinion, the rate of interest and other terms and conditions of such loan is not prima facie prejudicial to the interest of the company.</li> <li>b) No Schedule of repayment of principal and payment of interest has been stipulated.</li> <li>c) No Schedule of repayment of principal and payment of interest has been stipulated and therefore the question of overdue amounts does not arise. Though Company has informed that the reasonable steps have been taken for recovery of the principal and interest.</li> </ul>
4.	In our opinion and according to information and explanation given to us, the company has not granted or provided any guarantees or given any security or made any investments to which the provision of section 185 and 186 of the Companies Act, 2013. Accordingly, paragraph 3 (iv) of the order is not applicable.
5.	In our opinion and according to the information and explanations given to us, the Company has not accepted any deposits in contravention of Directives issued by Reserve Bank of India and the provisions of section 73 to 76 or any other relevant provisions of the Act and the rules framed there under. No order has been passed by the Company Law Board or National Company Law Tribunal or Reserve Bank of India or any court or any other tribunal.

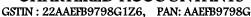
## CHARTERED ACCOUNTANTS





6. The Central Government of India has not prescribed the maintenance of cost records under sub-section (1) of section 148 of the Act for any of the activities of the company and accordingly paragraph 3 (vi) of the order is not applicable. 7. In respect of statutory dues: (a) According to the information and explanations given to us, no undisputed amounts payable in respect of provident fund, employees' state insurance, income-tax, sales-tax, service tax, goods and service tax, duty of customs, duty of excise, value added tax, cess and other material statutory dues were in arrears as at March 31, 2021 for a period of more than six months from the date they became payable. (b) According to the information and explanations given to us and the records of the company examined by us, The company has not disputed payment of any Statutory dues. In our opinion and according to the information and explanations given to us, the company has no outstanding dues to any financial institutions or banks or any government or any debenture holders during the year. Accordingly, paragraph 3 (viii) of the order is not applicable. The Company has not raised any money by way of initial public offer or further public offer 9. (including debt instruments) and has not taken any term loans during the year. Accordingly, paragraph 3 (ix) of the order is not applicable. 10. To the best of our knowledge and according to the information and explanations given to us, no fraud by the Company or no material fraud on the Company by its officers or employees has been noticed or reported during the year. 11. The Provisions of Section 197 is not applicable to the Company since the company is a Private limited company. 12. The Company is not a Nidhi Company and accordingly, paragraph 3 (xii) of the order is not applicable to the Company. Based upon the audit procedures performed and according to the information and explanations given to us, All transactions with related parties are in compliance with sections 177 and 188 of Companies Act, 2013 where applicable and the details have been disclosed in the Financial statements etc. as required by the applicable accounting standards. According to the information and explanations given to us and based on our examination of the records of the company, the company has not made any preferential allotment or private placement of shares or fully or partly convertible debentures during the year. Accordingly, paragraph 3(xiv) of the order is not applicable. According to the information and explanations given to us and based on our examination of the records of the company, the company has not entered into non-cash transactions with directors or persons connected with them. Accordingly, paragraph 3(xv) of the order is not

## **CHARTERED ACCOUNTANTS**





applicable.

According to the information and explanations given to us and based on our examination of the records of the company, the company is not required to be registered under section 45-IA of the Reserve Bank of India Act 1934.

For, BEGANI & BEGANI CHARTERED ACCOUNTANTS

(FRN: 010779 C)

(ANSHUL BEGANI)

PARTNER DATE : 17.05.2021

M.NO. 421159 PLACE : RAIPUR (C.G.)

UDIN: 21421159AAAAAS3755

CIN:- U13100CT1993PTC007854 Balance Sheet as at 31st March,2021

	Notes	31 March 2021	31 March 202
ASSETS			
I) Non-current assets			
Property, plant and equipment	3	828,019	1,072,932
Capital work in progress		-	-
Investment properties	4	15,746,970	2,389,704
Financial assets			
i. Investments	5	7,580,500	6,423,400
Other non-current asset	6	261,472	282,032
Deferred Tax Asset Net	6A	316,705	370,074
Total non-current assets		24,733,666	10,538,142
2) Current Assets			
Financial assets			
i. Trade receivables	7	11,968,423	8,603,009
ii. Cash and cash equivalents	8	1,820,468	1,337,16
iii. Loans	9	50,288,620	15,216,60
Other current asset	10	4,150,340	3,739,069
Total current assets	10	68,227,851	28,895,848
TOTAL ASSETS		92,961,517	39,433,990
TOTAL ASSETS		92,961,517	35,433,550
EQUITY AND LIABILITIES			
Equity			
Equity share capital	11	530,000	530,000
Other equity	12	39,450,184	32,567,37
Total Equity		39,980,184	33,097,37
LIABILITIES			
1 Non-current liabilities			
Financial Liabilities			
i. Borrowings	13	-	-
ii. Other Financial Liabilities		-	-
Deferred tax liabilities (net)	14	-	-
Other non-current liabilities	15	572,246	572,24
Total non-current liabilities		572,246	572,246
2 Current liabilities			
Financial liabilities			
i. Borrowings	13	48,071,804	3,019,853
ii. Trade payables		-	-
Dues of Micro Enterprises and Small Enterprises		_	_
Dues of creditors other than Micro Enterprises and Small Enterprises		_	69,900
iii. Other Financial Liabilities	13	_	-
Other current liabilities	15	4,337,283	2,674,620
Total current liabilities		52,409,087	5,764,373
Total liabilities		52,981,333	6,336,619
TOTAL EQUITY AND LIABILITIES		92,961,517	39,433,990
Significant Accounting Policies	1	On Behalf of Board of I	Directors
As per our report of even date		On benait of Board of I	Directors
For Begani & Begani			
CHARTERED ACCOUNTANTS			
FRN No. 010779C			
CA ANSHUL BEGANI		UMA SARDA	PANKAJ SARDA
PARTNER		DIRECTOR	DIRECTOR
M.NO.: 421159		DIN NO . 00009783	DIN NO.00008190
PLACE: RAIPUR		PLACE : RAIPUR	
DATE: 17.05.2021		DATE: 17.05.2021	

#### M/S RISHABH MINING AND TRANSPORT CO. PRIVATE LIMITED Statement of profit and loss for the Peiord Ended 31st March ,2021 S.No. Particulars Notes Year ended Year ended 31 March 2021 31 March 2020 Revenue from operations (Gross) 16 10,879,860 7,776,980 Other income 17 4,573,876 1,175,849 Total income (I)+(II) 15,453,736 8,952,829 **Expenses** Employee benefit expense 18 873,900 977,460 19 2,760,920 193,526 Finance costs Depreciation and amortisation expense 20 381,382 411,850 21 1,044,486 1,117,286 Other expenses 968,400 284,400 Impairment Loss Allowance 22 2,954,054 **Total expenses** 6,059,556 Profit before exceptional items and tax (I-IV) 9,394,180 5,998,775 **Exceptional items** Profit before tax 9,394,180 5,998,775 **Income Tax Expenses** 23 1. Current Tax 2,314,230 1,472,809 2. Deferred tax 53,369 (31,699)3. Income Tax related to earlier years 143,768 14,727 2,511,367 1,455,837 Total tax expense VIII Profit for the period from continuing operations (VI-VII) 6,882,813 4,542,938 ΙX Other Comprehensive income A (i) Items that will not be reclassified to profit or loss (ii) Income tax relating to items that will not be reclassified to profit or loss B (i) Items that will be reclassified to profit or loss (ii) Income tax relating to items that will be reclassified to profit or loss Other comprehensive income for the year, net of tax 6,882,813 4,542,938 Total comprehensive income for the year Earning per equity share for profit from continuing operations attributable INR INR to owners of RMTCPL: Basic earnings per share 1,298.64 857.16 1,298.64 857.16 Diluted earnings per share XII Weighted average equity shares used in computing earnings per equity share Basic 5,300 5,300 Diluted 5,300 5,300 **Significant Accounting Policies** On Behalf of Board of Directors As per our report of even date For Begani & Begani **CHARTERED ACCOUNTANTS UMA SARDA** PANKAJ SARDA **CA ANSHUL BEGANI** DIRECTOR DIRECTOR PARTNER DIN NO . 00009783 **DIN NO.00008190** M.NO.: 421159 PLACE: RAIPUR PLACE: RAIPUR

DATE: 17.05.2021

DATE: 17.05.2021

CASH FLOW STATEMENT FOR THE YEAR ENDED 31ST MAR ,2021

Particulars	As at 31 March 2021	As at 31 March 2020
Cash flow from operating activities		
Net Profit Before for the period	9,394,180	5,998,775
Adjustments for :	9,394,180	3,336,773
· ·		
Income tax expense recognised in the statement of profit and loss	411.050	201 202
Depreciation and amortization expense	411,850	381,382
Transfer to Accumulated profit	250 400	204 400
Impairment Loss	968,400	284,400
Allowance for doubtful debt	2 700 020	402.526
Finance costs	2,760,920	193,526
Interest income on financial assets at amortised cost	(4,008,376)	(1,026,634)
Dividend income	- 1	-
Net gain on disposal of property, plant and equipment	- 1	-
Net gain on sale of investments in mutual funds		-
Net gain on financial assets designated at fair value through profit and loss	(565,500)	199,500
Reversal of liability towards acquisition of businesses recognised in the statement of profit and loss		-
Unrealised exchange difference on liability towards acquisition of businesses	-	-
Unrealised exchange difference on derivatives	-	-
Income from government grant	-	-
Effect of exchange differences on translation of foreign currency cash and cash equivalents	-	-
Changes in operating assets and liabilities	-	-
Trade receivables	(3,365,418)	(6,632,942)
Other current assets	(411,271)	(2,290,352)
Trade payables	(69,900)	69,900
Other curent liabilities	1,662,663	1,296,403
Ioans and Advances granted	-,552,555	-,,
Net cash (used in)/ provided by operating activities before taxes	6,777,548	(1,526,042)
Income taxes paid	(2,457,998)	(1,487,536)
Net cash (used in)/ provided by operating activities	4,319,550	(3,013,578)
Cash flow from investing activities	-	-
Purchase of property, plant and equipment.	_	(630,042)
Purchase of investment properties	(13,524,200)	-
(Increase)/Decrease in Capital Work in progress	(==,===,,===,,	399,966
Proceeds from sale of property, plant and equipment	_	-
(Increase)/Decrease in other non current assets	20,558	
Purchase of business/ acquisition	20,338	
Interest income on financial assets at amortised cost	4,008,376	1,026,634
loans and Advances granted		
_	(35,072,014)	(5,982,614)
Repayment of loans and advances Purchase of financial instruments	(1.500.000)	-
	(1,560,000)	-
Proceeds from sale of investment in mutual funds	(45 427 200)	- (F 400 0FC)
Net cash (used in)/ provided by investing activities  Cash flow from financing activities	(46,127,280)	(5,186,056)
Issue of share capital (net of issue expenses paid)	_	_
Finance costs paid	(2,760,920)	(193,526)
Repayment of loans and borrowings	(100,000)	(700,000)
Loan & Borrowing Taken	45,151,951	2,619,101
Net cash (used in)/ provided by financing activities	42,291,031	1,725,575
Effect of exchange differences on translation of foreign currency cash and cash equivalents	72,231,031	1,123,313
Net decrease/ increase in cash and cash equivalents	483,301	(6,474,059)
Cash and cash equivalents at the beginning of the period	1,337,167	7,811,226
Cash and cash equivalents at the end of the period (Refer Note 14)	1,820,468	1,337,167
Net decrease/ increase in cash and cash equivalents	483.301	(6,474,059)
·		
As per our report of even date	On Behalf of Board of Dire	ectors

As per our report of even date For Begani & Begani CHARTERED ACCOUNTANTS

UMA SARDA PANKAJ SARDA

CA ANSHUL BEGANI PARTNER

DIRECTOR DIN NO . 00009783

DIRECTOR DIN NO.00008190

M.NO.: 421159

PLACE : RAIPUR DATE: 17.05.2021

PLACE: RAIPUR DATE: 17.05.2021

Significant accounting policies and notes to the accounts For financial year ended 31st March , 2021

#### Statement of Changes in Equity

A. Share Capital

Share capital		
Particulars	Note	Amount
Equity Share Capital		
Balance as at 01 April 2019		-
Changes in Equity Share Capital during 2019-20	11	530,000
Balance as at 31 March 2019	11	530,000
Changes in Equity Share Capital during 2020-21		-
Balance as at 31 March 2021		530,000

R Other Fauity

Particulars	Share	Equity	F	Reserves and Surp	olus	Items of Other Comprehensive		ve Income Total	
	Application	component	Capital	Security	Retained	Debt	Equity	Revaluation	
	Money	of compound	Reserve	Premium	Earnings	instruments	Instruments	Surplus	
	Pending	financial				through Other	through Other		
	Allotment	instruments				Comprehensive	Comprehensive		
						Income	Income		
Balance as on 01.04.2019	-	-	-	-	28,024,433	-	-		28,024,433
Equity instrument through OCI					-	-	-		-
Profit for the year	-			-	4,542,938				4,542,938
Transfer to retained earnings	-	-	-	-	-	-	-	-	-
Any other change	-		-						-
Balance as on 31.03.2020	-	-	-	-	32,567,371	-	-	-	32,567,371

Other Equity (Contd..)

Particulars	Share	hare Equity Reserves and Surplus Items of		Reserves and Surplus		Items of Oth	er Comprehensiv	e Income	Total
	capital	component	Capital	Security	Retained	Debt	Equity	Revaluation	
		of compound	Reserve	Premium	Earnings	instruments	Instruments	Surplus	
		financial				through Other	through Other		
		instruments				Comprehensive	Comprehensive		
						Income	Income		
Balance as on 31.03.2020	-	-	ı	-	32,567,371	-	-	-	32,567,371
Equity instrument through OCI					-				-
Profit for the year				-	6,882,813				6,882,813
Transfer to retained earnings	-	-	ı	-	-	-	Ī	-	-
Any other change									-
Balance as of 31.03.2021	-	-	•	-	39,450,184	-	-	-	39,450,184

As per our report of even date For Begani & Begani

On Behalf of Board of Directors

**CHARTERED ACCOUNTANTS** 

PANKAJ SARDA **UMA SARDA** 

**CA ANSHUL BEGANI** PARTNER

DIRECTOR DIRECTOR DIN NO . 00009783 DIN NO.00008190

M.NO.: 421159

PLACE : RAIPUR PLACE : RAIPUR DATE: 17.05.2021 DATE: 17.05.2021

PLACE: RAIPUR DATE: 17.05.2021

Significant accounting policies and notes to the accounts For financial year ended 31st March, 2021

#### 1 Company Overview & Significant Accounting Policies

#### I.1 Company Overview

M/s Rishabh Mining and Transport Company Private Limited is a private limited company domiciled in India and incorporated under the provisions of the Companies Act, 1956 (now referred to as Companies Act, 2013). The company is engaged business of renting out immovable properties.

#### 1.2 Basis of preparation of financial statements

These financial statements are prepared in accordance with Indian Accounting Standards (Ind AS) under the historical cost convention on the accrual basis except for certain financial instruments which are measured at fair values, the provisions of the Companies Act, 2013 ('Act') (to the extent notified). The Ind AS are prescribed under Section 133 of the Act read with Rule 3 of the Companies (Indian Accounting Standards) Rules, 2015 and Companies (Indian Accounting Standards) Amendment Rules, 2016.

The Company has adopted all the Ind AS standards and the adoption was carried out in accordance with Ind AS 101 First time adoption of Indian Accounting Standards. The transition was carried out from Indian Accounting Principles generally accepted in India as prescribed under Section 133 of the Act, read with Rule 7 of the Companies (Accounts) Rules, 2014 (IGAAP), which was the previous GAAP. Reconciliations and descriptions of the effect of the transition has been summarized in note whereever applicable

Accounting policies have been consistently applied except where a newly issued accounting standard is initially adopted or are vision to an existing accounting standard requires a change in the accounting policy hitherto in use.

#### 1.3 Basis of Measurement

The financial statements have been prepared on the historical cost convention and on accrual basis except for the, certain financial assets and liabilities including derivative instruments measured at fair value as per respective Ind AS.

#### 1.4 Use of estimate

The preparation of the financial statements in conformity with IndAS requires management to make estimates, judgments and assumptions. These estimates, judgments and assumptions affect the application of accounting policies and the reported amounts of assets and liabilities, the disclosures of contingent assets and liabilities at the date of the financial statements and reported amounts of revenues and expenses during the period. Accounting estimates could change from period to period. Actual results could differ from those estimates. Appropriate changes in estimates are made as management becomes aware of changes in circumstances surrounding the estimates. Changes in estimates are reflected in the financial statements in the period in which changes are made and, if material, their effects are disclosed in the notes to the financial statements.

#### 1.5 Financial asset

#### i) Initial measurement

All financial assets are recognised initially at fair value. Transaction costs that are attributable to the acquisition of the financial asset (other than financial assets recorded at fair value through profit or loss) are included in the fair value of the financial assets. Purchase or sales of financial assets that require delivery of assets within a time frame established by regulation or convention in the market place (regular way trade) are recognised on trade date. Financials assets of the Company include investments in equity shares of subsidiaries, associates and joint ventures, trade and other receivables, loans and advances to employees etc.

#### ii) Classification and subsequent measurement

For the purpose of subsequent measurement, financial assets of the Company are classified in the following categories:

- 1) financial assets measured at amortised cost
- $\ \ 2) \ financial \ assets \ measured \ at \ fair \ value \ through \ other \ comprehensive \ income$
- 3) financial assets measured at fair value through profit and loss and

The classification of financial assets depends on the objective of the business model. Management determines the classification of its financial assets at initial recognition.

#### Financial instruments measured at amortised cost:

A financial instrument is measured at amortised cost if both the following conditions are met:

- (a) The asset is held within a business model whose objective is to hold assets for collecting contractual cash flows, and
- (b) Contractual terms of the asset give rise on specified dates to cash flows that are solely payments of principal and interest (SPPI) on the principal amount outstanding.

#### Financial instruments measured at fair value through other comprehensive income

A financial instrument shall be measured at fair value through other comprehensive income if both of the following conditions are

- (a) the objective of the business model is achieved by both collecting contractual cash flows and selling financial assets
- (b) the asset's contractual cash flow represent SPPI.

Financial instruments included within FVTOCI category are measured initially as well as at each reporting period at fair value plus transaction costs. Fair value movements are recognised in other comprehensive income (OCI). However, the Company recognises interest income, impairment losses & reversals and foreign exchange gain loss in statement of profit and loss. On derecognition of the asset, cumulative gain or loss previously recognised in OCI is reclassified from equity to profit and loss. Interest earned is recognised under the expected interest rate (EIR) model.

#### Financial instruments measured at fair value through profit and loss

Fair value through profit and loss is the residual category. Any financial instrument which does not meet the criteria for categorization as at amortized cost or fair value through other comprehensive income is classified at FVTPL.

Financial instruments included within FVTPL category are measured initially as well as at each reporting period at fair value plus transaction costs. Fair value movements are recorded in statement of profit and loss.

All equity investments in scope of Ind-AS 109 are measured at fair value. Equity instruments which are held for trading are classified as at FVTPL. For all other equity instruments, the Company decides to classify the same either as at FVTOCI or FVTPL. Such election is made on an instrument by instrument basis. The classification is made on initial recognition and is irrevocable.

#### iii) Derecognition of financial assets

A financial asset (or, where applicable, a part of a financial asset or part of a Company of similar financial assets) is primarily derecognised when:

- The rights to receive cash flows from the asset have been transferred, or
- The company has transferred its rights to receive cash flows from the asset or has assumed an obligation to pay the received cash flows in full without material delay to a third party under a 'pass-through' arrangement; and either (a) the company has transferred substantially all the risks and rewards of the asset, or (b) the company has neither transferred nor retained substantially all the risks and rewards of the asset, but has transferred control of the asset.

When the Company has transferred an asset, it evaluates whether it has substantially transferred all risks and rewards of ownership of the financial asset. In such cases, the financial asset is derecognised. When the Company has not transferred substantially all the risks and rewards of ownership of a financial asset, the financial asset is derecognised.

When the Company has neither transferred a financial asset nor retains substantially all risks and rewards of ownership of the financial asset, the financial asset is derecognised if the entity has not reatained control of the financial asset. When the entity retains control of the financial asset, the asset is continued to be recognised to the extent of continuing involvement of the asset.

#### 1.6 Investments

All equity investments in scope of Ind AS 109 are measured at fair value. Investments in subsidiaries, associates and joint ventures are measured at cost in accordance with Ind AS 27. Investments in mutual funds are measured at fair value through profit and loss (FVTPL). All equity investments in scope of Ind AS 109 are measured at fair value. Investments in subsidiaries, associates and joint ventures are measured at cost in accordance with Ind AS 27. Investments in mutual funds are measured at fair value through profit and loss (FVTPL).

#### 1.7 Trade receivables

Trade receivables are recognized initially at fair value and subsequently measured at amortized cost using the effective interest rate method, less provision for impairment using expected credit loss method.

#### 1.8 Trade and other payables

These amount represent liabilities for goods and services provided to the Company prior to the end of the financial year which are unpaid and recoginzed at carrying value.

#### 1.9 Property, plant and equipment

#### i) Transition to Ind AS

The Company has elected to utilize the option under Ind AS 101 of using the previous GAAP carrying amount of its plant, property, equipment as its deemed cost on the date of transition to Ind AS.

#### ii) Recognition and measurement

Items of property, plant and equipment are measured at cost less accumulated depreciation/, amortisation and accumulated impairment losses. Cost includes expenditure that is directly attributable to bringing the asset to the location and condition necessary for its intended use.

Gains and losses on disposal of an item of property, plant and equipment are determined by comparing the proceeds from disposal with the carrying amount of property, plant and equipment. These are included in profit or loss within other gains/ losses.

The residual values, useful lives and methods of depreciation are reviewed at each financial year end and adjusted prospectively.

#### iii) Depreciation

Depreciation on assets acquired has been provided on written down method as specified in schedule II of the Companies Act, 2013.

#### iv) Subsequent costs

Subsequent expenditure including cost of major overhaul and inspection is recognized as an increase in the carrying amount of the asset when it is probable that future economic benefits associated with the item will flow to the Company and the cost of the item can be measured reliably.

The cost of replacing part of an item of property, plant and equipment is recognised in the carrying amount of the item if it is probable that the future economic benefits embodied within the part will flow to the Company and its cost can be measured reliably. The carrying amount of any component recognised as a seperated component is derecognised when replaced. All other repairs and maintenance are recognised in profit or loss as incurred.

#### v) Spare parts

Items of spare parts, stand-by equipment and servicing equipment which meet the definition of property, plant and equipment are capitalized and depreciated on straight line method on prorata basis at the rates specified therein. Other spare parts are carried as inventory and recognized in the income statement on consumption.

#### 1.10 Investment properties

Property that is held for capital appreciation or for earning rentals or both or whose future use is undetermined is classified as investment property. Items of investment property are measured at cost less accumulated depreciation/, amortisation and accumulated impairment losses. Cost includes expenditure that is directly attributable to bringing the asset to the location and condition necessary for its intended use. Investment properties are depreciated on written down value method at the rates specified therein. Subsequent expenditure including cost of major overhaul and inspection is recognized as an increase in the carrying amount of the asset when it is probable that future economic benefits associated with the item will flow to the Company and the cost of the item can be measured reliably.

#### 1.11 Intangible assets

Intangible assets comprising of computer software, brands/ trademarks, mining rights expected to provide future economic benefits are stated at cost of acquisition/ implementation/ development less accumulated amortization.

#### Amortization

Intangible Assets are amortized over technically useful life of the asset.

#### 1.12 Capital work in progress

Capital Work in Progress is carried at cost which includes related incidental expenses, other attributed cost along with direct cost and capital advances. Such expenditure is either capitalized as cost of project on completion of the construction of the project or the same is expensed in the year in which it is decided to abandon such project.

#### 1.13 Leases

The determination of whether an arrangement is (or contains) a lease is based on the substance of the arrangement at the inception of the lease. The arrangement is, or contains, a lease if fulfilment of the arrangement is dependent on the use of a specific asset or assets and the arrangement conveys a right to use the asset or assets, even if that right is not explicitly specified in an arrangement.

For arrangements entered into prior to 1 April 2017, the date of inception is deemed to be 1 April 2017 in accordance with Ind-AS 101, First-time Adoption of Indian Accounting Standard.

#### As a losso

A lease is classified on the inception date as a finance or an operating lease. Leases under which the Company assumes substantially all the risks and rewards of ownership are classified as finance leases. Finance leases are capitalised at the lease's inception at the fair value of the leased property or if lower the present value of the minimum lease payments. Minimum lease payments made under finance leases are apportioned between the finance expense and the reduction of the outstanding liability.

The finance expense is allocated to each period during the lease term so as to produce a constant periodic rate of interest on the remaining balance of the liability.

Leases under which substantially all the risks and rewards of ownership are not transferred to the Company are classified as operating leases. Lease payments under operating leases are recognised as an expense on a straight line basis in the statement of profit and loss over the lease term except where the lease payments are structured to increase in line with expected general inflation.

#### As a lessor

Lease payments under operating leases are recognised as an income on a straight line basis in the statement of profit and loss over the lease term except where the lease payments are structured to increase in line with expected general inflation. The respective leased assets are included in the balance sheet based on their nature.

#### 1.14 Impairment

a) In accordance with Ind AS 109, the Company applies expected credit loss (ECL) model for measurement and recognition of impairment loss on the following financial assets:

 $\label{lem:eq:cost} \textbf{Financial assets measured at amortized cost e.g. loans, deposits and trade receivables.}$ 

b) Financial assets measured at FVTOCI e.g. investments.

Expected credit losses are measured through a loss allowance at an amount equal to:

- (i) The 12 months expected credit loss (expected credit losses that result from those defaults events on the financial instruments that are possible within 12 months after the reporting date); or
- (ii) Full time expected credit loss (expected credit loss that results from all possible defaults events over the life same of the financial instruments)

Loss allowance for trade receivable are always measured at an amount equal to life time expected credit losses, ECL impairment loss allowance (or reversal) recognized during the period is recognized as income/expense in the statement of profit and loss.

As a practical expedient, the Company uses a provision matrix to determine the impairment loss on its trade receivables. The provision matrix is based on historically observed default rates and is adjusted for forward looking estimates. At every reporting date, the historically observed default rates are updated and changes in forward looking estimates are analysed.

#### b) Non-financial assets

The Company assesses at each reporting date whether there is any objective evidence that a non financial asset or a group of non financial assets is impaired. If any such indication exists, the Company estimates the amount of impairment loss.

An impairment loss is calculated as the difference between an asset's carrying amount and recoverable amount. Losses are recognised in profit or loss and reflected in an allowance account. When the Company considers that there are no realistic prospects of recovery of the asset, the relevant amounts are written off. If the amount of impairment loss subsequently decreases and the decrease can be related objectively to an event occurring after the impairment was recognised, then the previously recognised impairment loss is reversed through profit or loss.

The recoverable amount of an asset or cash-generating unit (as defined below) is the greater of its value in use and its fair value less costs to sell. In assessing value in use, the estimated future cash flows are discounted to their present value using a pre-tax discount rate that reflects current market assessments of the time value of money and the risks specific to the asset. For the purpose of impairment testing, assets are grouped together into the smallest group of assets that generates cash inflows from continuing use that are largely independent of the cash inflows of other assets or groups of assets (the "cash-generating unit").

#### 1.14 Taxes

Income tax expense comprises current and deferred tax. Current tax expense is recognized in profit or loss except to the extent that it relates to items recognized directly in other comprehensive income or equity, in which case it is recognized in other comprehensive income or equity.

Current tax is the expected tax payable on the taxable income for the year, using tax rates enacted or substantively enacted at the reporting date, and any adjustment to tax payable in respect of previous years.

Deferred tax is recognized using the balance sheet method, providing for temporary differences between the carrying amounts of assets and liabilities for financial reporting purposes and the amounts used for taxation purposes. Deferred tax is measured at the tax rates that are expected to be applied to temporary differences when they reverse, based on the laws that have been enacted or substantively enacted by the reporting date. Deferred tax assets and liabilities are offset if there is a legally enforceable right to offset current tax liabilities and assets, and they relate to income taxes levied by the same tax authority on the same taxable entity, or on different tax entiies, but they intend to settle current tax liabilities and assets on a net basis or their tax assets and liabilities

will be realized simultaneously.

Deferred tax is recognized in profit or loss except to the extent that it relates to items recognized directly in other comprehensive income or equity, in which case it is recognized in other comprehensive income or equity.

A deferred tax asset is recognized to the extent that it is probable that future taxable profits will be available against which the temporary difference can be utilized. Deferred tax assets are reviewed at each reporting date and are reduced to the extent that it is no longer probable that the related tax benefit will be realized

#### 1.16 Provisions and contingent liabilities

Provisions are recognized when the Company has a present obligation (legal or constructive) as a result of a past event, it is probable that an outflow of economic benefits will be required to sette the obligation, and a reliable estimate can be made of the amount of the obligation.

The amount recognized as a provision is the best estimate of the consideration required to settle the present obligation at the end of the reporting period, taking into account the risks and uncertainties surrounding the obligation

When some or all of the economic benefits required to settle a provision are expected to be recovered from a third party, the receivable is recognized as an asset, if it is virtually certain that reimbursement will be received and the amount of the receivable can be measured reliably

Contingent liabilities are possible obligations that arise from past events and whose existence will only be confirmed by the occurrence or non-occurrence of one or more future events not wholly within the control of the Company. Where it is not probable that an outflow of economic benefits will be required, or the amount cannot be estimated reliably, the obligation is disclosed as a contingent liability, unless the probability of outflow of economic benefits is remote. Contingent liabilities are disclosed on the basis of judgment of the management/independent experts. These are reviewed at each balance sheet date and are adjusted to reflect the current management estmate.

#### 1.16 Cash and cash equivalents

Cash and cash equivalents in the balance sheet comprise cash at banks and on hand and short-term deposits with a maturity of three months or less, which are subject to an insignificant risk of changes in value. For the purposes of the cash flow statement, cash and cash equivalents include cash on hand, in banks and demand deposits with banks, net of outstanding bank overdrafts that are repayable on demand, book overdraft and are considered part of the Company's cash management system.

#### 1.17 Revenue recognition

Revenue from sale of goods in the course of ordinary activities is measured at the fair value of the consideration received or receivable, net of return, trade discounts and volume rebates. Revenue is recognized when the significant risk and rewards of ownerships have been transferred to the buyer, recovery of the consideration is probable, the associated cost and possible return can be estimated reliably and there is no continuing effective control or managerial involvement with the goods, and the amount can be measured reliably

#### 1.18 Other Income

#### i) Interest Income

interest is reconinxed on a time porportion basis takiong in to account the amount outstanfing and the rate applicable.

#### 1.19 Earnings per share

Basic EPS amounts are calculated by dividing the profit for the year attributable to equity holders of the parent by the weighted average number of Equity shares outstanding during the year.

Diluted EPS amounts are calculated by dividing the profit attributable to equity holders of the parent (after adjusting for interest on the convertible preference shares) by the weighted average number of Equity shares outstanding during the year plus the weighted average number of Equity shares that would be issued on conversion of all the dilutive potential Equity shares into Equity shares

#### 1.2 Cash Flow Statement

Cash flows are reported using the indirect method, whereby net profit before tax is adjusted for the effects of transactions of a non-cash nature, any deferrals or accruals of past or future operating cash receipts or payments and item of income or expense associated with investing or financing cash flow. The cash flows from operating, investing and financing activities of the Company are segregated.

## 3 Property, Plant and Equipment

Particulars	Office	Furniture &	Plant and	Laptop	Total
	Equipment	Fixture	Machinery		
GROSS CARRYING AMOUNT					
Balance as at 1 April 2019	-	2,279,305	1,080,260	161,600	3,521,165
Additions during the year	62,411	123,224	444,407	-	630,042
Disposals / deductions during the year	-	-	-	-	-
Balance as at 31 March 2020	62,411	2,402,529	1,524,667	161,600	4,151,207
Balance as at 1 April 2020	62,411	2,402,529	1,524,667	161,600	4,151,207
Additions during the year	-	-	-	-	-
Disposals / deductions during the year	-	-	-	-	-
Balance as at 31 March 2021	62,411	2,402,529	1,524,667	161,600	4,151,207
ACCUMULATED DEPRECIATION AND					
IMPAIRMENT LOSSES					
Balance as at 1 April 2019	-	2,271,809	394,288	153,520	2,819,617
Additions during the year	-	59,564	191,014	8,080	258,658
Disposals / deductions during the year	-	-	-	-	-
Balance as at 31 March 2020	-	2,331,373	585,302	161,600	3,078,275
Balance as at 1 April 2020	-	2,331,373	585,302	161,600	3,078,275
Additions during the year	28,052	47,269	169,593	-	244,913
Disposals / deductions during the year	-	-	-	-	-
Balance as at 31 March 2021	28,052	2,378,642	754,895	161,600	3,323,188
NET CARRYING AMOUNT					
As at 1st April 2019	-	7,496	685,972	8,080	701,548
As at 31st March 2020	62,411	71,156	939,365	-	1,072,932
As at 31sr March 2021	34,359	23,887	769,772	-	828,019

Investment Properties	
Property at Devendra Nagar, Raipur	Total
Gross Carrying Amount	
Balance as at 1 April 2019	2,777,105
Additions during the year	-
Disposals / deductions during the year	-
Balance as at 31 March 2020	2,777,105
Balance as at 1 April 2020	2,777,105
Additions during the year	13,524,200
Disposals / deductions during the year	-
Balance as at 31 March 2021	16,301,305
ACCUMULATED DEPRECIATION AND	
IMPAIRMENT LOSSES	
Balance as at 1 April 2019	264,678
Additions during the year	122,723
Disposals / deductions during the year	-
Balance as at 31 March 2020	387,401
Balance as at 1 April 2020	387,401
Additions during the year	166,934
Disposals / deductions during the year	-
Balance as at 31 March 2021	554,335
NET CARRYING AMOUNT	
As at 1st April 2019	2,512,427
As at 31st March 2020	2,389,704
As at 31sr March 2021	15,746,970

# Significant accounting policies and notes to the accounts For Financial Year Ended 31-03-2021

### Non current assets Financial assets

#### 5 Non current investments

1,340,500 15,560,000	775,000 14,000,000
, ,	,
15,560,000	14 000 000
15,560,000	14 000 000
	± 1,000,000
(9,320,000)	(8,351,600)
6,240,000	5,648,400
7,580,500	6,423,400
	6,240,000

5A The company holds 2,40,000 Equity Shares in Sarda Dairy & Food Products Ltd. Since the Investee Company is reporting losses year on year therefore allowance for impairment loss has been made on the basis of assessed value as on 31.03.2021. Refer Note 22 for details.

#### 6A Deferred Tax Asset

	31-Mar-21	31-Mar-20
Deferred Tax Liabilities/Asset at the beginning of the year	370,074	338,375
Deferred Tax Assets during the year on a/c tax liability on Depreciation, Fair Valuation of Mutual Fund and Impairment loss allowance	(53,369)	31,699
Deferred Tax Impact on Ind AS adjustments	-	-
		-
Total	316,705	370,074

## Significant accounting policies and notes to the accounts For Financial Year Ended 31-03-2021

#### 6 Other Non Current Asset

	31-Mar-21	31-Mar-20
Security Deposits		
Unsecured, considered good	261,472	282,032
	261,472	282,032

#### 7 Trade receivables

	31-Mar-21	31-Mar-20
Trade Receivables considered good - Unsecured	11,968,423	8,603,005
Trade Receivables which have significant increase in Credit Risk	-	-
Trade Receivables - credit impaired	-	-
Less : Provision for doubtful trade receivables	-	-
Total	11,968,423	8,603,005

## 8 Cash and cash equivalents

		31-Mar-21	31-Mar-20
(a)	Balances with banks		
	- In current accounts	1,811,970	1,328,769
	- Bank Deposits	-	-
(b)	Cash on hand	8,498	8,398
	Total	1,820,468	1,337,167

For the purpose of cash flow statement, cash and cash equivalents comprise of:

		31-Mar-21	31-Mar-20
(a)	Balances with banks		
	- In current accounts	1,811,970	1,328,769
	- Bank Deposits with original maturity of upto 3 months	-	-
	- Bank Deposits with original maturity more than 3 months	-	-
(b)	Cash on hand	8,498	8,398
	Total	1,820,468	1,337,167

#### 9 Loans

		31-Mar-21	31-Mar-20
(a)	Loans and advances to related parties		
	Unsecured,considered good	50,288,620	15,216,607
	Total	50,288,620	15,216,607

## 10 Other Current Assets

	31-Mar-21	31-Mar-20
Advances other than capital advances		
Advances to Suppliers	-	-
Balances with tax authorities	3,685,625	2,879,818
Others		
Other Advances	85,000	136,600
Other receviable	419,714	722,651
Less- Provsion for Bad and Doubftul Debts	(40,000)	-
Total	4,150,340	3,739,069

## Significant accounting policies and notes to the accounts For Financial Year Ended 31-03-2021

#### 11 Equity share capital

a)	Particulars	As at 31-Mar-21	As at 31-Mar-20
	Paid Up Equity shares of Rs.100/- each, No. 5,300	530,000	530,000
	Total	530,000	530,000

#### b) Reconciliation of the number of shares outstanding at the beginning and at the end of the reporting period :-

As at As at

Particulars	31-Ma	31-Mar-21		r-20
	Number	Amount	Number	Amount
Shares outstanding at the beginning of the year	5,300	530,000	5,300	530,000
Shares issued during the year	=	-	-	-
Shares bought back during the year	-	-	-	-
Shares outstanding at the end of the year	5,300	530,000	5,300	530,000

### c) Details of shareholders holding more than 5% shares in the company

Name of Shareholder	31.03	.2021	31.03	.2020
	No. of Shares held	% of Holding	No. of Shares	% of Holding
			held	
Chhatisgarh Investments Limited	5,300	100.00%	5,300	100.00%
TOTAL	5,300	100.00%	5,300	100.00%

d) As per records of the company, inculding its register of the shareholders/members and other declarations recevied from shareholders regarding beneficial interest, the above shareholding represents both legal and benefical ownership of shares.

#### 12 Other Equity

PARTICULAR	As at 31-Mar-21	As at 31-Mar-20
Opening Balance of Equity share capital	-	-
Less : Paid during the year	-	-
	-	-
General Reserve	-	-
Surplus at the beginning of the year	32,567,371	28,024,433
Add : Profit for the year	6,882,813	4,542,938
Less: Equity dividend	-	-
Adjustment Amount of IND- As	-	-
Closing Balance of Reserve & Surplus	39,450,184	32,567,371
Net Closing Balance	39,450,184	32,567,371

#### 13 Financial Liabilities

	As at	As at
	31-Mar-21	31-Mar-20
Non Current Liability		
Loan From Related Party	-	-
Loan From Other Body Corporate	-	-
Total	-	-
Current Liability		
Loan From Related Party	48,071,804	3,019,853
Other Financial Liability	-	-
Total	48,071,804	3,019,853

14 Deferred Tax Liability

·	As at	As at
	31-Mar-21	31-Mar-20
Deferred Tax Liabilities/Asset at the beginning of the	-	-
year		
Deferred Tax Assets during the year on a/c tax	-	=
liability on Depreciation		
Deferred Tax Impact on Ind AS adjustments	-	-
Total	-	=

15 Other Liability

	As at	As at
	31-Mar-21	31-Mar-20
Non Current		
Security Deposits from Tenant	572,246	572,246
Total	572,246	572,246
Current Liability & Povisions		
Rates & Taxes Payable	1,815,720	1,073,746
Liabilities For Expenses	207,333	128,065
Interest Payable	-	-
Income Tax Payable	2,314,230	1,472,809
Total	4,337,283	2,674,620

#### Significant accounting policies and notes to the accounts For Financial Year Ended 31-03-2021

#### 16 Revenue from operations

	31-Mar-21	31-Mar-20
Revenue from operations		
Sale of Service (Renting of Immovable Properties)	10,879,860	7,776,980
Total	10,879,860	7,776,980

#### 17 Other income

	31-Mar-21	31-Mar-20
Interest Income		
From Holding Company	4,008,376	1,026,634
Net gain on sale of investments		-
Fair valuation gains on Mutual Fund at FVTPL	565,500	(199,500)
Other non-operating income (net of expenses directly attributable to		
such income)		
Prior Period Items	-	348,715
Total	4,573,876	1,175,849

#### 18 Employee benefit expenses

	31-Mar-21	31-Mar-20
Salaries, incentives & Managerial Remuneration	873,900	972,300
Staff Welfare Expenses	-	5,160
Total	873,900	977,460

#### 19 Finance costs

	31-Mar-21	31-Mar-20
Interest expense	2,758,868	192,287
Bank charges	2,052	1,239
Total	2,760,920	193,526

#### 20 Depreciation and amortization expense

	31-Mar-21	31-Mar-20
Depreciation of property, plant and equipment	244,915	258,659
Depreciation of investment property	166,935	122,723
Total	411,850	381,382

#### 21 Other expenses

	31-Mar-21	31-Mar-20
Repairs & Maintenance - Others	83,241	58,367
Power & Electricity Expenses	317,596	445,286
Insurance Expenses	9,384	3,441
Maintenance to Association	306,400	356,351
Rates & Taxes	194,150	201,483
Establishment & Other Expenses	43,149	31,708
Payment to Auditors	30,080	20,650
Corporate Social Responsibilty	13,000	=
Misc. Balance Written off	7,486	-
Provision for Bad and Doubtful Debts	40,000	
Total	1,044,486	1,117,286

#### 22 Impairment Loss Allowance

S.No.	Equity Shares in Sarda Dairy & Food Products Ltd	31-Mar-21	31-Mar-20
Α	No. of Shares	240,000	180,000
В	Total Cost	15,560,000	14,000,000
С	Assessed Value as on 31.03.2021	26.00	31.38
D	Impairment Loss [A*(B-C)]	9,320,000	8,351,600
Е	Impariment already provided	(8,351,600)	(8,067,200)
D	Impariment to be provided in current year	968,400	284,400

### 23 Tax Expenses

	31-Mar-21	31-Mar-20
Income Tax expenses for the year	2,314,230	1,472,809
Income Tax expenses for the earlier year	143,768	14,727
Deffered Tax	53,369	(31,699)
Total	2,511,367	1,455,837

23a Reconciliation of tax expense and accounting profit

	31-Mar-21	31-Mar-20
Profit before tax	9,394,180	5,998,775
Applicable income tax rate	25.17%	22.88%
Expected income tax expense	2,364,327	1,372,520
Tax effect of adjustments to reconcile expected Income tax expense		
at tax rate to reported income tax expense:		
Effect of income exempt from tax	-	-
Effect of expenses / provisions not deductible in determining taxable	243,727	65,071
profit		
Effect of depreciation in determining taxable profit	(164,838)	(13,946)
Adjustment related to tax of prior years	143,768	14,727
Effect of Defferred Tax Assets	53,369	(31,699)
Fair Value of investments	(142,325)	45,646
Others	13,339	3,519
Reported tax expense	2,511,367	1,455,837

24 Earnings per share (EPS)

Particulars	31-Mar-21	31-Mar-20	
Net Profit after tax as per Statement of Profit & Loss attributable to Equity Shareholders	6,882,813	4,542,938	
Nominal value per share	10	10	
Weighted average number of Equity Shares used as denominator for calculating basic EPS	5,300	5,300	
Weighted average number of Equity Shares used as denominator for calculating Diluted EPS	5,300	5,300	
Earning Per Share	1298.64	857.16	

Significant accounting policies and notes to the accounts For financial year ended 31st March , 2021

#### 25 Additional notes to accounts

#### a Contingent liabilities

During the year the claim against the company not acknowledged as debt is Rs. NIL (Previous Year: Rs NIL)

During the current year the company has mortgage its property situated at Vanijya Bhawan for loan of Rs.3.80 crore (P.Y. Rs.3.80 crores) sanctioned by a bank to Shabro Metalic Private Limited.

#### b Commitments

During the year capital and other commitments is Rs. NIL( Previous Year Rs. NIL)

- c Value of imports on CIF Basis is Rs. Nil (Previous year: Rs. Nil)
- d Expenditure in foreign currency is Rs. Nil (Previous year: Rs. Nil)
- e Earnings in foreign currency is Rs. Nil (Previous year: Rs. Nil)

#### f Corporate Social Responsibility

As per Section 135 of the Companies Act, 2013, a company, meeting the applicability threshold, needs to spend at least 2% of its average net profit for the immediately preceding three financial years on corporate social responsibility (CSR) activities. However, the company does not fall within the threshold required for complying with CSR activities, so the company is not under any obligations to undertake any such activities.

Significant accounting policies and notes to the accounts For financial year ended 31st March , 2021

#### 26 Related party Disclosure:

S.No.	Name	Relationship
1	Chhattisgarh Investments Limited	Holding Company
2	Sarda Energy & Minerals Limited	Associate
3	Madhya Bharat Power Corporation Ltd.	Significant Infulence
4	Uma Sarda	Key Managerial Person
5	Pankaj Sarda	Key Managerial Person

#### (ii) Material Transaction with Related Parties

(Amount in Rs.)

					(Amount in Rs.)
					Key Management
S.No.	Nature of transaction	<b>Holding Company</b>	Associates	Significant Influence	Personnel
	1 Rent Received		7,074,720	547,920	
			(3,927,600)	(456,600)	
	2 Remuneration				480,000
					(480,000
	3 Interest Paid				2,758,868
					(191,223
	4 Interest Received	4,008,376			-
		(923,971)			•
		53,707,747	-	-	
	3 Advance Given	(8,423,971)	-	-	
		18,635,734	-	-	
	4 Advance Recovered	(2,441,357)	-	-	
					46,051,952
	5 Advance Loan Taken				(2,619,101
					1,000,000
	6 AdvanceLoan Re payment				(700,000
	7 Gaurantee Given	-	=	-	•
		-	-	-	ı
	Outstanding as on 31.03.2021	-	-	-	1
	Receivables		7,817,566	605,452	•
	Payable	-	-	-	•
	Loan Given	50,288,620	-	-	•
	Loan Taken	-	-	-	48,071,804
	Gaurantee O/s	-	-	-	-

Note : Figures in Bracket represents Previous Year Figures.

Out of the above items, transactions and outstanding in excess of 10% of the total related party transactions are as under

Transactions	2020-21	2019-20
Services Rendered (Rent Recevied)		
Sarda Energy & Minerals Ltd.	7,074,720	3,927,600
Interest Received		
Chhatisgarh Investments Ltd.	4,008,376	923,971
Interest Paid		
Uma Sarda	2,758,868	191,223
Remuneration		
Uma Sarda	480,000	480,000
Loans/Advances Accpeted		
Uma Sarda	46,051,952	2,619,101
Loans/Advances Paid		
Uma Sarda	1,000,000	700,000
Loans/Advances Given		
Chhatisgarh Investments Ltd.	53,707,747	8,423,971
Loans/Advances recovered		
Chhatisgarh Investments Ltd.	18,635,734	2,441,357

Outstanding as on	2020-21	2019-20
Loan Given		
Chhatisgarh Investments Ltd.	50,288,620	15,216,607
Loan Taken		
Uma Sarda	48,071,804	3,019,852
Receivable (rent)		
Sarda Energy & Mineral Ltd.	7,817,566	3,927,600
Madhya Bharat Power Corporation Ltd.	605,452	456,600

As per our report of even date For Begani & Begani CHARTERED ACCOUNTANTS

On Behalf of Board of Directors

CA ANSHUL BEGANI UMA SARDA PANKAJ SARDA

 PARTNER
 DIRECTOR
 DIRECTOR

 M.NO.: 421159
 DIN NO .00009783
 DIN NO .000008190

PLACE: RAIPUR PLACE: 17.05.2021 PLACE: RAIPUR DATE: 17.05.2021 DATE: 17.05.2021

Significant accounting policies and notes to the accounts For financial year ended 31 March 2021

#### Income tax expense

### i) Income tax recognised in profit or loss

Current tax expense	31-Mar-21	31-Mar-20
Current year	2,314,230	1,472,809
Adjustment for prior periods	143,768	14,727
Deferred tax expense		
Origination and reversal of temporary differences	53,369	(31,699)
Reduction in tax rate	-	-
Total income tax expense	2,511,367	1,455,837

#### b) Reconciliation of tax expense and accounting profit

	31-Mar-21	31-Mar-20
Accounting profit before tax	9,394,180	5,998,775
Enacted Tax rates in India	22.88%	22.88%
Tax using the Company's domestic tax rate (Current year 22.88% and Previous Year 22.88%)	2,314,230	1,472,809
Adjustments in respect of current income tax of previous years	143,768	14,727
Utilisation of previously unrecognised tax losses	-	-
Exceptional item not considered for tax purpose	-	•
Income not considered for tax purpose	=	-
Expense not allowed for tax purpose	-	-
Carried forward tax losses utilised	-	-
Other temporary differences	53,369	(31,699)
Total	2,511,367	1,455,837

### c) Amounts recognised directly in equity

	31-Mar-21	31-Mar-20
Current tax	2,314,230	1,472,809
Previous Year Tax	143,768	14,727
Deferred tax	53,369	(31,699)
Total	2,511,367	1,455,837

#### d) Deferred tax (assets) and liabilities

Deferred tax relates to the following:

	31-Mar-21	31-Mar-20
Depreciation for tax purposes	164,838	13,946
Fair Value of Investments	142,325	(45,645)
Provision for loss allowance	(243,727)	-
Expenses allowed on payment basis	-	-
Unused tax losses/ depreciation	-	-
Other items giving rise to temporary differences	(10,067)	i
Total DTL (DTA)	53,369	(31,699)

## e) Reconciliation of deferred tax assets/ Liabilities

	31-Mar-21	31-Mar-20
Opening balance as at 1 April	370,074	338,375
Tax income/expense during the period recognised in profit or loss	(53,369)	31,699
Tax income/expense during the period recognised in profit or loss from discontinued operations	-	
Closing balance DTL/(DTA)	316,705	370,074